# BGP Scaling Techniques

#### **ISP Workshops**



These materials are licensed under the Creative Commons Attribution-NonCommercial 4.0 International license (http://creativecommons.org/licenses/by-nc/4.0/)

#### Acknowledgements

- This material originated from the Cisco ISP/IXP Workshop Programme developed by Philip Smith & Barry Greene
- Use of these materials is encouraged as long as the source is fully acknowledged and this notice remains in place
- Bug fixes and improvements are welcomed
  - Please email workshop (at) bgp4all.com

#### BGP Scaling Techniques

- Original BGP specification and implementation was fine for the Internet of the early 1990s
  - But didn't scale
- Issues as the Internet grew included:
  - Scaling the iBGP mesh beyond a few peers?
  - Implement new policy without causing flaps and route churning?
  - Keep the network stable, scalable, as well as simple?

#### BGP Scaling Techniques

- Current Best Practice Scaling Techniques
  - Route Refresh
  - Cisco's Peer-groups
  - Route Reflectors (and Confederations)
- Deprecated Scaling Techniques
  - Soft Reconfiguration
  - Route Flap Damping

# Dynamic Reconfiguration

Non-destructive policy changes

#### Route Refresh

- BGP peer reset required after every policy change
  - Because the router does not store prefixes which are rejected by policy
- □ Hard BGP peer reset:
  - Tears down BGP peering & consumes CPU
  - Severely disrupts connectivity for all networks
- Soft BGP peer reset (or Route Refresh):
  - BGP peering remains active
  - Impacts only those prefixes affected by policy change

#### Route Refresh Capability

- Facilitates non-disruptive policy changes
- No configuration is needed
  - Automatically negotiated at peer establishment
- No additional memory is used
- Requires peering routers to support "route refresh capability" – RFC2918
- □ Tell peer to resend full BGP announcement

```
clear ip bgp x.x.x.x [soft] in
```

Resend full BGP announcement to peer

```
clear ip bgp x.x.x.x [soft] out
```

#### Dynamic Reconfiguration

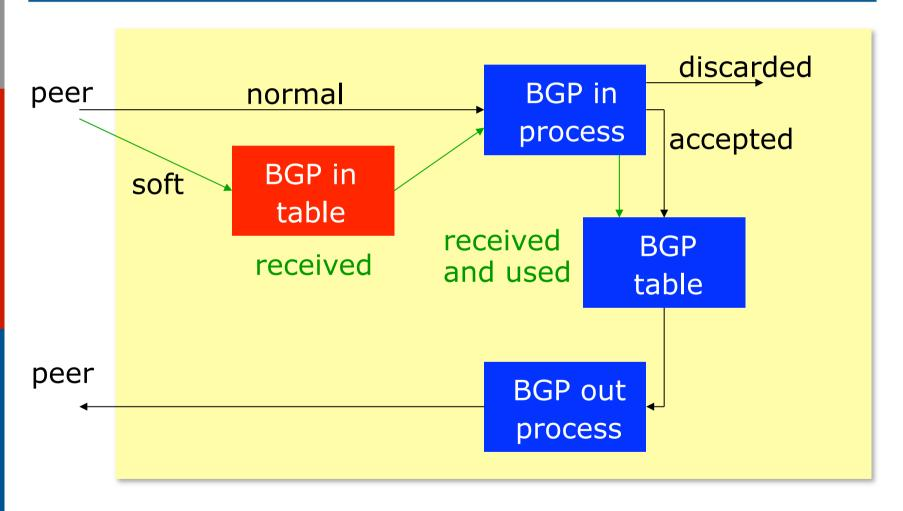
- Use Route Refresh capability
  - Supported on virtually all routers
  - Find out from "show ip bgp neighbor"
  - Non-disruptive, "Good For the Internet"
- Only hard-reset a BGP peering as a last resort

Consider the impact to be equivalent to a router reboot

# Cisco's Soft Reconfiguration

- Now deprecated but:
- Router normally stores prefixes which have been received from peer after policy application
  - Enabling soft-reconfiguration means router also stores prefixes/attributes received prior to any policy application
  - Uses more memory to keep prefixes whose attributes have been changed or have not been accepted
- Only useful now when operator requires to know which prefixes have been sent to a router prior to the application of any inbound policy

# Cisco's Soft Reconfiguration



### Configuring Soft Reconfiguration

```
router bgp 100
address-family ipv4
neighbor 1.1.1.1 remote-as 101
neighbor 1.1.1.1 route-map infilter in
neighbor 1.1.1.1 soft-reconfiguration inbound
! Outbound does not need to be configured !
```

Then when we change the policy, we issue an exec command

```
clear ip bgp 1.1.1.1 soft [in | out]
```

- Note:
  - When "soft reconfiguration" is enabled, there is no access to the route refresh capability

```
clear ip bgp 1.1.1.1 [in | out]
```

will also do a soft refresh

# Cisco's Peer Groups

#### Cisco's Peer Groups

- □ Problem how to scale iBGP
  - Large iBGP mesh slow to build
  - iBGP neighbours receive the same update
  - Router CPU wasted on repeat calculations
- Solution peer-groups
  - Group peers with the same outbound policy
  - Updates are generated once per group

#### Cisco's Peer Groups

- Advantages today:
  - Makes configuration easier
  - Makes configuration less prone to error
  - Makes configuration more readable
  - Members can have different inbound policy
  - Can be used for eBGP neighbours too!
- Initial advantages:
  - Lower router CPU load
  - iBGP mesh builds more quickly
  - (Cisco's update-groups now provide this)

### Configuring a Peer Group

```
router bgp 100
address-family ipv4
neighbor ibgp-peer peer-group
neighbor ibgp-peer remote-as 100
neighbor ibgp-peer update-source loopback 0
neighbor ibgp-peer send-community
neighbor ibgp-peer route-map outfilter out
neighbor 10.0.0.1 peer-group ibgp-peer
neighbor 10.0.0.2 peer-group ibgp-peer
neighbor 10.0.0.2 route-map infilter in
neighbor 10.0.0.3 peer-group ibgp-peer
```

■ Note how 10.0.0.2 has an additional inbound filter over the peer-group

### Configuring a Peer Group

```
router bgp 100
address-family ipv4
neighbor external-peer peer-group
neighbor external-peer send-community
neighbor external-peer route-map set-metric out
neighbor 160.89.1.2 remote-as 200
neighbor 160.89.1.2 peer-group external-peer
neighbor 160.89.1.4 remote-as 300
neighbor 160.89.1.4 peer-group external-peer
neighbor 160.89.1.6 remote-as 400
neighbor 160.89.1.6 peer-group external-peer
neighbor 160.89.1.6 filter-list infilter in
!
```

Can be used for eBGP as well

#### Peer Groups

- Peer-groups are considered obsolete by Cisco:
  - Replaced by update-groups (internal coding not configurable)
- But are still considered best practice by many network operators
- Cisco introduced peer-templates
  - A much enhanced version of peer-groups, allowing more complex constructs

### Cisco's update-groups (1)

Update-groups is an internal IOS coding, taking over the performance gains introduce by peer-groups

```
Router1#sh ip bgp 10.0.0.0/26

BGP routing table entry for 10.0.0.0/26, version 2

Paths: (1 available, best #1, table default)

Advertised to update-groups:

1

Refresh Epoch 1

Local

0.0.0.0 from 0.0.0.0 (10.0.15.241)

Origin IGP, metric 0, localpref 100, weight 32768, valid...
```

■ The "show" command indicates the prefix is handled by update-group #1

### Cisco's update-groups (2)

The update group itself lists all the peers which get the same (identical) update:

```
Router1#sh ip bgp update-group 1
BGP version 4 update-group 1, internal, Address Family: IPv4 Unicast
 BGP Update version: 16/0, messages 0
  Topology: global, highest version: 16, tail marker: 16
 Format state: Current working (OK, last not in list)
               Refresh blocked (not in list, last not in list)
 Update messages formatted 11, replicated 13, current 0, refresh 0, limit 1000
 Number of NLRIs in the update sent: max 2, min 0
 Minimum time between advertisement runs is 0 seconds
  Has 13 members:
  10.0.15.242
                   10.0.15.243
                                   10.0.15.244
                                                    10.0.15.245
                   10.0.15.247 10.0.15.248
  10.0.15.246
                                                    10.0.15.249
  10.0.15.250
                   10.0.15.251
                                   10.0.15.252
                                                    10.0.15.253
   10.0.15.254
```

And this group has 13 members

#### Peer Groups

- Always configure peer-groups for iBGP
  - Even if there are only a few iBGP peers
  - Easier to scale network in the future
  - Makes configuration easier to read
- Consider using peer-groups for eBGP
  - Especially useful for multiple BGP customers using same AS (RFC2270)
  - Also useful at Exchange Points:
    - Where ISP policy is generally the same to each peer
    - For Route Server where all peers receive the same routing updates

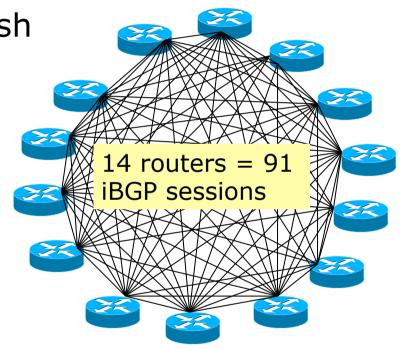
## Route Reflectors

Scaling the iBGP mesh

#### Scaling iBGP mesh

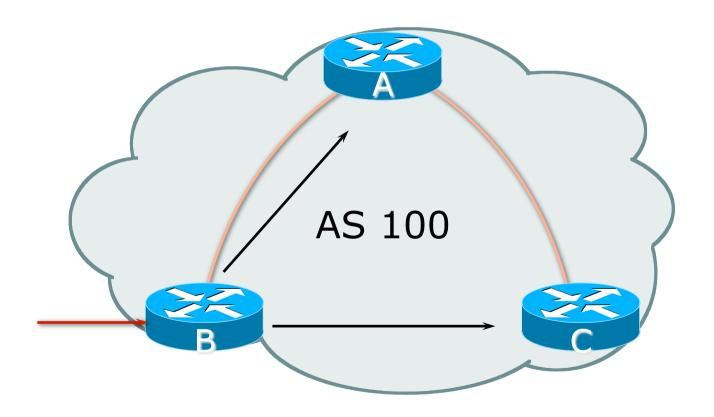
■ Avoid ½n(n-1) iBGP mesh

n=1000 ⇒ nearly
 half a million
 ibgp sessions!

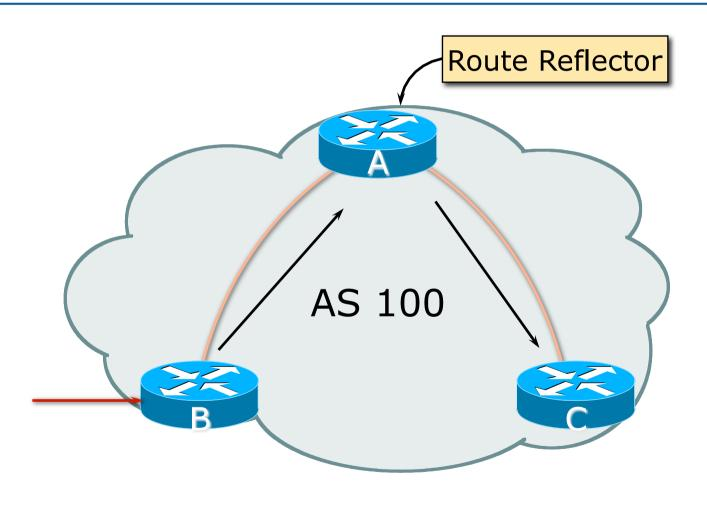


- Two solutions
  - Route reflector simpler to deploy and run
  - Confederation more complex, has corner case advantages

### Route Reflector: Principle



#### Route Reflector: Principle



#### Route Reflector

Reflector receives path from clients and non-clients

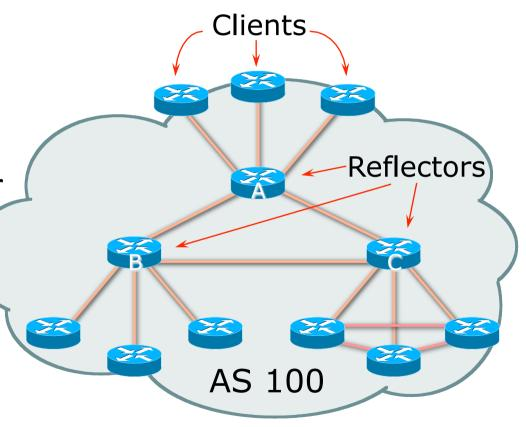
Selects best path

If best path is from client, reflect to other clients and non-clients

If best path is from non-client, reflect to clients only

Non-meshed clients

Described in RFC4456



#### Route Reflector Topology

- Divide the backbone into multiple clusters
- At least one route reflector and few clients per cluster
- Route reflectors are fully meshed
- Clients in a cluster could be fully meshed
- Single IGP to carry next hop and local routes

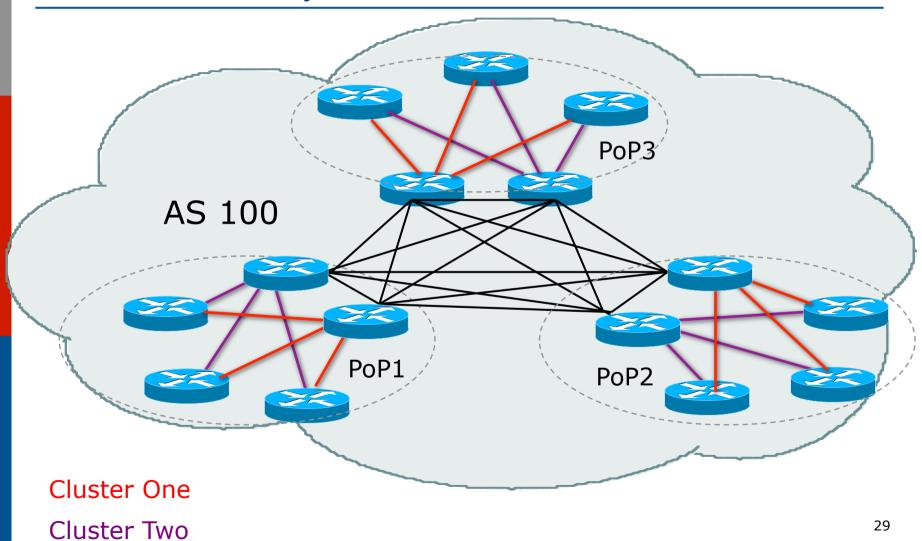
## Route Reflectors: Loop Avoidance

- Originator\_ID attribute
  - Carries the RID of the originator of the route in the local AS (created by the RR)
- Cluster\_list attribute
  - The local cluster-id is added when the update is sent by the RR
  - Cluster-id is router-id by default (usually the address of loopback interface)
  - Do NOT use bgp cluster-id x.x.x.x unless the two route reflectors are physically/directly connected

## Route Reflectors: Redundancy

- Multiple RRs can be configured in the same cluster – not advised!
  - All RRs in the cluster must have the same cluster-id (otherwise it is a different cluster)
- A router may be a client of RRs in different clusters
  - Common today in ISP networks to overlay two clusters – redundancy achieved that way
  - → Each client has two RRs = redundancy

## Route Reflectors: Redundancy



#### Route Reflector: Benefits

- Solves iBGP mesh problem
- Packet forwarding is not affected
- Normal BGP speakers co-exist
- Multiple reflectors for redundancy
- Easy migration
- Multiple levels of route reflectors

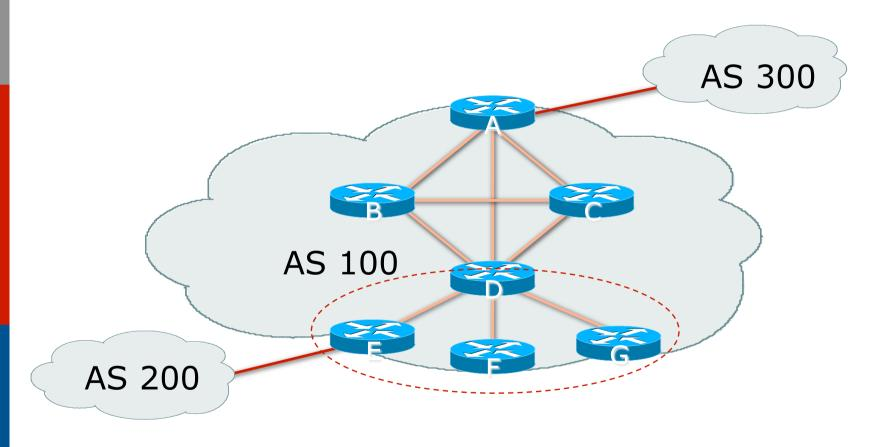
#### Route Reflector: Deployment

- Where to place the route reflectors?
  - Always follow the physical topology!
  - This will guarantee that the packet forwarding won't be affected
- Typical Service Provider network:
  - PoP has two core routers
  - Core routers are RR for the PoP
  - Two overlaid clusters

### Route Reflector: Migration

- Typical ISP network:
  - Core routers have fully meshed iBGP
  - Create further hierarchy if core mesh too bigSplit backbone into regions
- Configure one cluster pair at a time
  - Eliminate redundant iBGP sessions
  - Place maximum one RR per cluster
  - Easy migration, multiple levels

### Route Reflectors: Migration



Migrate small parts of the network, one part at a time.

33

## Configuring a Peer Group

Router D configuration:

```
router bgp 100
address-family ipv4
...
neighbor 1.2.3.4 remote-as 100
neighbor 1.2.3.4 route-reflector-client
neighbor 1.2.3.5 remote-as 100
neighbor 1.2.3.5 route-reflector-client
neighbor 1.2.3.6 remote-as 100
neighbor 1.2.3.6 route-reflector-client
...
```

#### BGP Scaling Techniques

- These 3 techniques should be core requirements on all ISP networks
  - Route Refresh (or Soft Reconfiguration)
  - Peer groups
  - Route Reflectors

## BGP Confederations

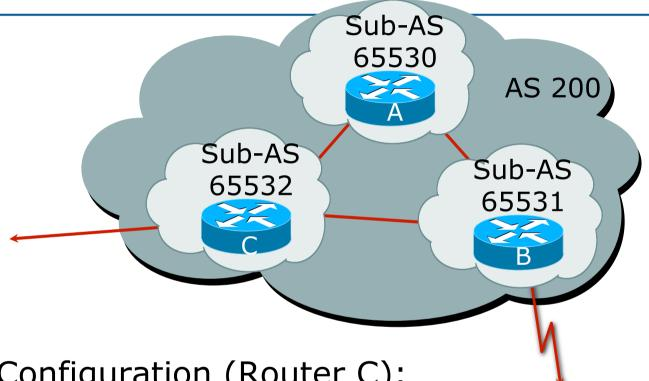
#### Confederations

- □ Divide the AS into sub-AS
  - eBGP between sub-AS, but some iBGP information is kept
    - Preserve NEXT\_HOP across the sub-AS (IGP carries this information)
    - Preserve LOCAL\_PREF and MED
- Usually a single IGP
- Described in RFC5065

#### Confederations

- Visible to outside world as single AS "Confederation Identifier"
  - Each sub-AS uses a number from the private space (64512-65534)
- iBGP speakers in sub-AS are fully meshed
  - The total number of neighbors is reduced by limiting the full mesh requirement to only the peers in the sub-AS
  - Can also use Route-Reflector within sub-AS

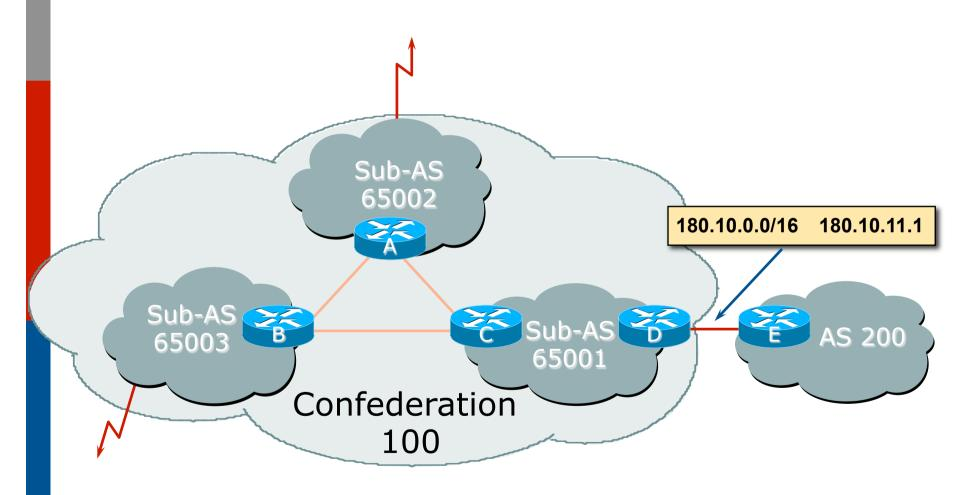
### Confederations



Configuration (Router C):

router bgp 65532 bgp confederation identifier 200 bgp confederation peers 65530 65531 neighbor 141.153.12.1 remote-as 65530 neighbor 141.153.17.2 remote-as 65531

# Confederations: Next Hop



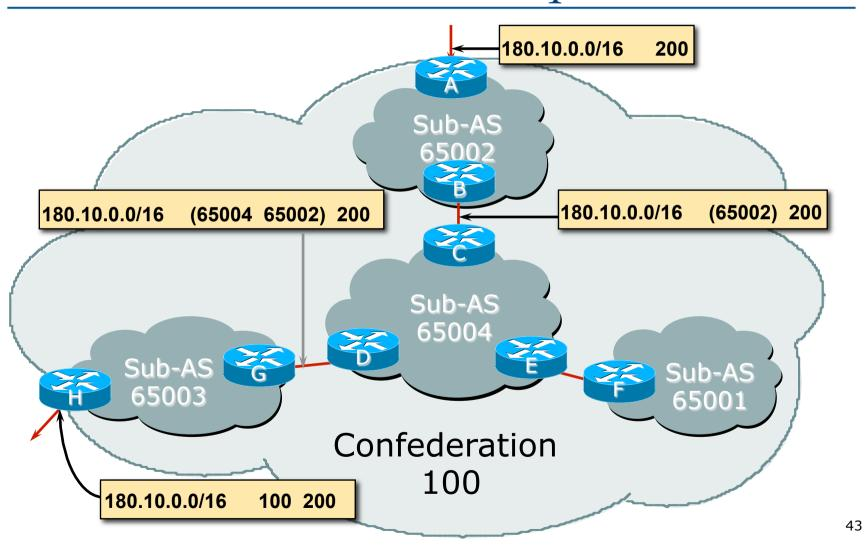
### Confederation: Principle

- Local preference and MED influence path selection
- Preserve local preference and MED across sub-AS boundary
- Sub-AS eBGP path administrative distance

### Confederations: Loop Avoidance

- Sub-AS traversed are carried as part of AS-path
- AS-sequence and AS path length
- Confederation boundary
- AS-sequence should be skipped during MED comparison

### Confederations: AS-Sequence



# Route Propagation Decisions

- Same as with "normal" BGP:
  - From peer in same sub-AS → only to external peers
  - From external peers → to all neighbors
- "External peers" refers to
  - Peers outside the confederation
  - Peers in a different sub-AS
    - Preserve LOCAL\_PREF, MED and NEXT\_HOP

### Confederations (cont.)

■ Example (cont.):

```
BGP table version is 78, local router ID is 141.153.17.1
Status codes: s suppressed, d damped, h history, * valid, >
  best, i - internal
Origin codes: i - IGP, e - EGP, ? - incomplete
Network
             Next Hop
                         Metric LocPrf Weight Path
*> 10.0.0.0 141.153.14.3
                                100
                                             (65531) 1 i
                           0
*> 141.153.0.0 141.153.30.2
                                100
                                        0 (65530) i
*> 144.10.0.0 141.153.12.1
                                100
                                        0 (65530) i
*> 199.10.10.0 141.153.29.2
                                100
                                        0
                                             (65530) 1 i
```

### More points about confederations

- Can ease "absorbing" other ISPs into your ISP
  - e.g., if one ISP buys another
  - (can use local-as feature to do a similar thing)
- You can use route-reflectors with confederation sub-AS to reduce the sub-AS iBGP mesh

### Confederations: Benefits

- Solves iBGP mesh problem
- Packet forwarding not affected
- Can be used with route reflectors
- Policies could be applied to route traffic between sub-AS's

### Confederations: Caveats

- Minimal number of sub-AS
- Sub-AS hierarchy
- Minimal inter-connectivity between sub-AS's
- Path diversity
- Difficult migration
  - BGP reconfigured into sub-AS
  - must be applied across the network

### RRs or Confederations?

	Internet Connectivity	Multi-Level Hierarchy	Policy Control	Scalability	Migration Complexity
Confederations	Anywhere in the network	Yes	Yes	Medium	Medium to High
Route Reflectors	Anywhere in the network	Yes	Yes	Very High	Very Low

#### New network operators deploy Route Reflectors from Day One

# Route Flap Damping

Network Stability for the 1990s

Network Instability for the 21st Century!

## Route Flap Damping

- For many years, Route Flap Damping was a strongly recommended practice
- Now it is strongly discouraged as it causes far greater network instability than it cures
- But first, the theory...

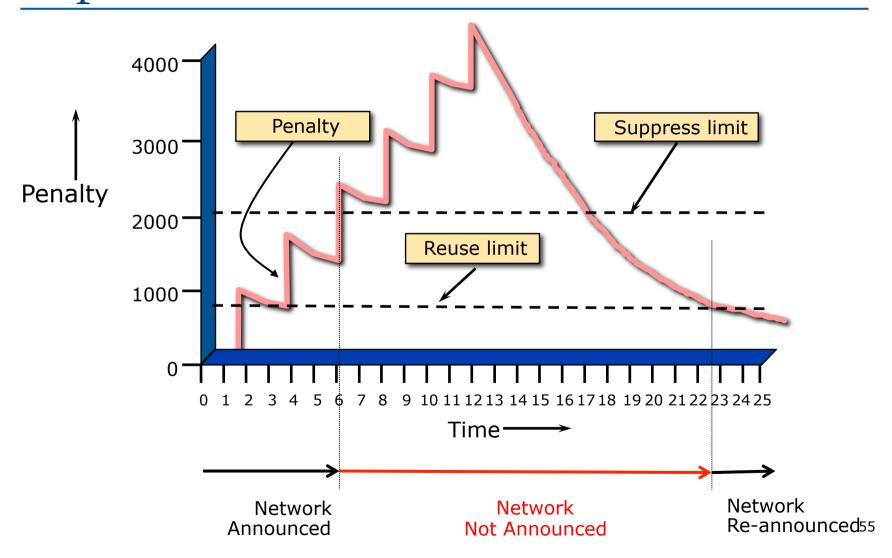
## Route Flap Damping

- Route flap
  - Going up and down of path or change in attribute
    - BGP WITHDRAW followed by UPDATE = 1 flap
    - eBGP neighbour going down/up is NOT a flap
  - Ripples through the entire Internet
  - Wastes CPU
- Damping aims to reduce scope of route flap propagation

# Route Flap Damping (continued)

- Requirements
  - Fast convergence for normal route changes
  - History predicts future behaviour
  - Suppress oscillating routes
  - Advertise stable routes
- Implementation described in RFC 2439

- Add penalty (1000) for each flap
  - Change in attribute gets penalty of 500
- Exponentially decay penalty
  - Half life determines decay rate
- Penalty above suppress-limit
  - Do not advertise route to BGP peers
- Penalty decayed below reuse-limit
  - Re-advertise route to BGP peers
  - Penalty reset to zero when it is half of reuselimit



- Only applied to inbound announcements from eBGP peers
- Alternate paths still usable
- Controlled by:
  - Half-life (default 15 minutes)
  - reuse-limit (default 750)
  - suppress-limit (default 2000)
  - maximum suppress time (default 60 minutes)

# Configuration

Fixed damping

```
router bgp 100
bgp dampening [<half-life> <reuse-value> <suppress-
penalty> <maximum suppress time>]
```

Selective and variable damping

```
bgp dampening [route-map <name>]
route-map <name> permit 10
match ip address prefix-list FLAP-LIST
set dampening [<half-life> <reuse-value> <suppress-
penalty> <maximum suppress time>]
ip prefix-list FLAP-LIST permit 192.0.2.0/24 le 32
```

- Care required when setting parameters
- Penalty must be less than reuse-limit at the maximum suppress time
- Maximum suppress time and half life must allow penalty to be larger than suppress limit

# Configuration

- Examples \*
  - bgp dampening 15 500 2500 30
    - reuse-limit of 500 means maximum possible penalty is 2000 – no prefixes suppressed as penalty cannot exceed suppress-limit
- Examples ✓
  - bgp dampening 15 750 3000 45
    - reuse-limit of 750 means maximum possible penalty
       is 6000 suppress limit is easily reached

#### Maths!

Maximum value of penalty is

$$\frac{\left(\frac{\text{max-suppress-time}}{\text{half-life}}\right)}{\text{max-penalty}} = \text{reuse-limit} \times 2$$

Always make sure that suppress-limit is LESS than max-penalty otherwise there will be no route damping

### Route Flap Damping History

- □ First implementations on the Internet by 1995
- Vendor defaults too severe
  - RIPE Routing Working Group recommendations in ripe-178, ripe-210, and ripe-229
  - http://www.ripe.net/ripe/docs
  - But many ISPs simply switched on the vendors' default values without thinking

#### Serious Problems:

- "Route Flap Damping Exacerbates Internet Routing Convergence"
  - Zhuoqing Morley Mao, Ramesh Govindan, George Varghese & Randy H. Katz, August 2002
- "What is the sound of one route flapping?"
  - Tim Griffin, June 2002
- Various work on routing convergence by Craig Labovitz and Abha Ahuja a few years ago
- "Happy Packets"
  - Closely related work by Randy Bush et al

#### Problem 1:

- One path flaps:
  - BGP speakers pick next best path, announce to all peers, flap counter incremented
  - Those peers see change in best path, flap counter incremented
  - After a few hops, peers see multiple changes simply caused by a single flap → prefix is suppressed

#### Problem 2:

- Different BGP implementations have different transit time for prefixes
  - Some hold onto prefix for some time before advertising
  - Others advertise immediately
- Race to the finish line causes appearance of flapping, caused by a simple announcement or path change → prefix is suppressed

#### Solution:

- Misconfigured Route Flap Damping will seriously impact access to:
  - Your network and
  - The Internet
- More background contained in RIPE Routing Working Group document:
  - www.ripe.net/ripe/docs/ripe-378
- Recommendations now in:
  - www.rfc-editor.org/rfc/rfc7196.txt and www.ripe.net/ ripe/docs/ripe-580

# BGP Scaling Techniques

ISP Workshops