Introduction to BGP

ISP Workshops



These materials are licensed under the Creative Commons Attribution-NonCommercial 4.0 International license (http://creativecommons.org/licenses/by-nc/4.0/)

Last updated 25th October 2021

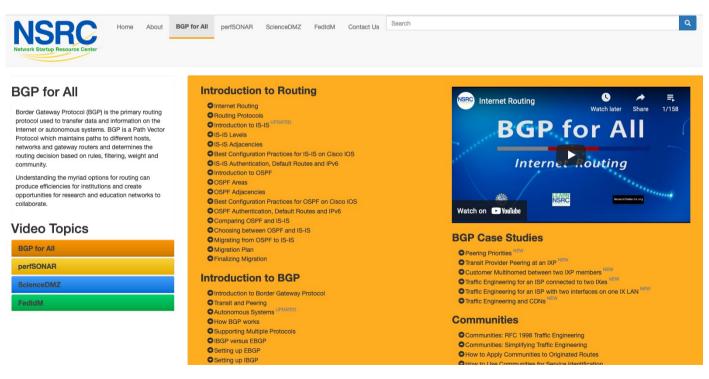
Acknowledgements

- This material originated from the Cisco ISP/IXP Workshop Programme developed by Philip Smith & Barry Greene
- Use of these materials is encouraged as long as the source is fully acknowledged and this notice remains in place
- Bug fixes and improvements are welcomed
 - Please email workshop (at) bgp4all.com

Philip Smith

BGP Videos

- NSRC has made a video recording of this presentation, as part of a library of BGP videos for the whole community to use:
 - https://learn.nsrc.org/bgp#intro_to_bgp



Border Gateway Protocol

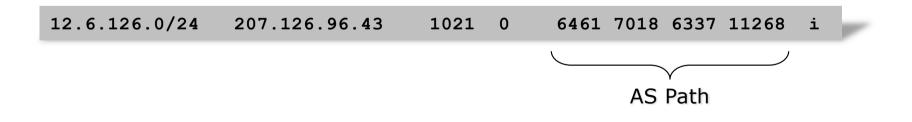
- A Routing Protocol used to exchange routing information between different networks
 - Exterior gateway protocol
- Described in RFC4271
 - RFC4276 gives an implementation report on BGP
 - RFC4277 describes operational experiences using BGP
- The Autonomous System is the cornerstone of BGP
 - It is used to uniquely identify networks with a common routing policy

BGP

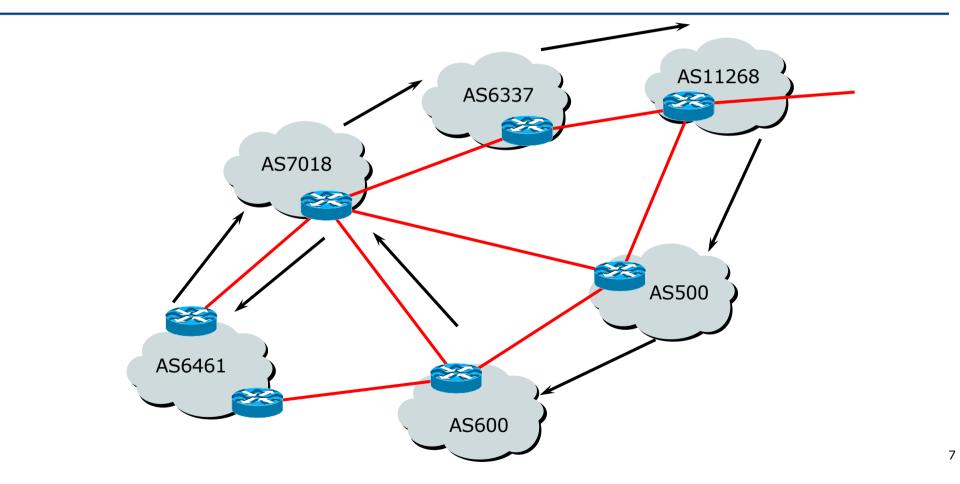
- Path Vector Protocol
- Incremental Updates
- Many options for policy enforcement
- Classless Inter Domain Routing (CIDR)
- Widely used for Internet backbone
- Autonomous systems

Path Vector Protocol

- BGP is classified as a *path vector* routing protocol (see RFC 1322)
 - A path vector protocol defines a route as a pairing between a destination and the attributes of the path to that destination.



Path Vector Protocol



Definitions

Transit – carrying traffic across a network

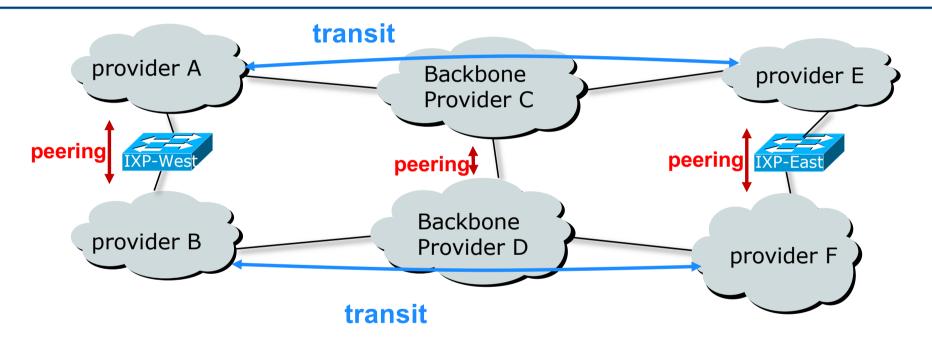
- (Commercially: for a fee)
- Peering exchanging routing information and traffic
 - (Commercially: between similar sized networks, and for no fee)
- Default where to send traffic when there is no explicit match in the routing table

Default Free Zone

The default free zone is made up of Internet routers which have routing information about the whole Internet, and therefore do not need to use a default route

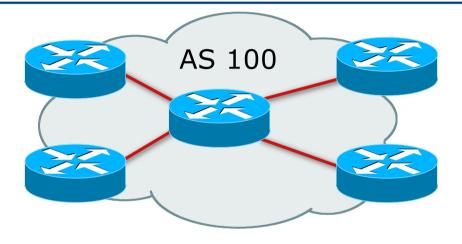
NB: is not related to where an ISP is in the hierarchy

Peering and Transit example



A and B peer for free, but need transit arrangements with C and D to get packets to/from E and F

Autonomous System (AS)



- Collection of networks with same routing policy
- Single routing protocol
- Usually under single ownership, trust and administrative control
- Identified by a unique 32-bit integer (ASN)

Autonomous System Number

Range:	
0-4294967295	(32-bit range – RFC6793)
	(0-65535 was original 16-bit range)
Usage:	
0 and 65535	(reserved)
1-64495	(public Internet)
64496-64511	(documentation – RFC5398)
64512-65534	(private use only)
23456	(represent 32-bit range in 16-bit world)
65536-65551	(documentation – RFC5398)
65552-4199999999	(public Internet)
420000000-4294967295	(private use only)

■ 32-bit range representation specified in RFC5396

Defines "asplain" (traditional format) as standard notation

Autonomous System Number (ASN)

ASNs are distributed by the Regional Internet Registries

They are also available from upstream ISPs who are members of one of the RIRs

□ The entire 16-bit ASN pool has been assigned to the RIRs

- Around 40900 16-bit ASNs are visible on the Internet
 (this number is dropping slightly as 32-bit ASN numbers increase)
- Each RIR has also received a block of 32-bit ASNs
 - Out of 37700 assignments, around 31200 are visible on the Internet (October 2021)

See www.iana.org/assignments/as-numbers

Configuring BGP in Cisco IOS

■ This command enables BGP in Cisco IOS:

router bgp 100

For ASNs > 65535, the AS number can be entered in either plain or dot notation:

router bgp 131076

Or

```
router bgp 2.4
```

- IOS displays ASNs in plain notation by default
 - Dot notation is optional (and NOT recommended):

```
router bgp 2.4
bgp asnotation dot
```

Configuring BGP in JunOS

This command sets the local autonomous system number

set routing-options autonomous-system 131076

■ All BGP configuration is then carried out under:

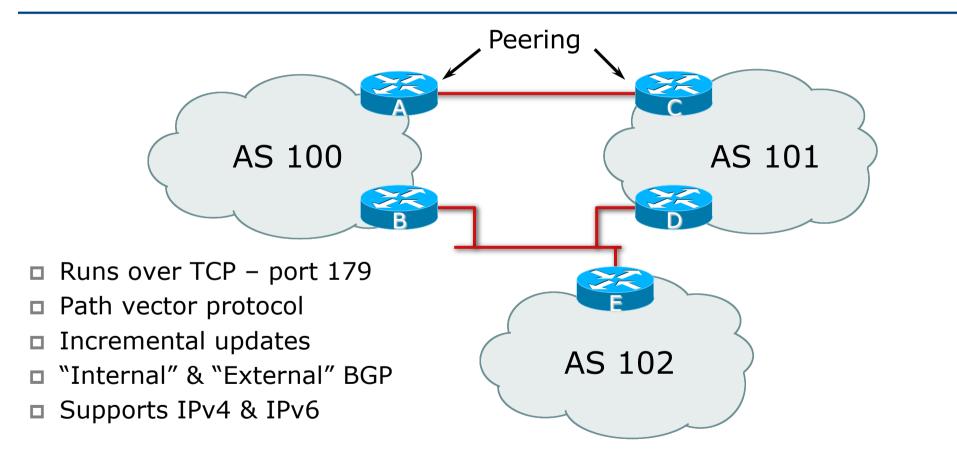
edit protocols bgp

JunOS displays ASNs in plain notation by default

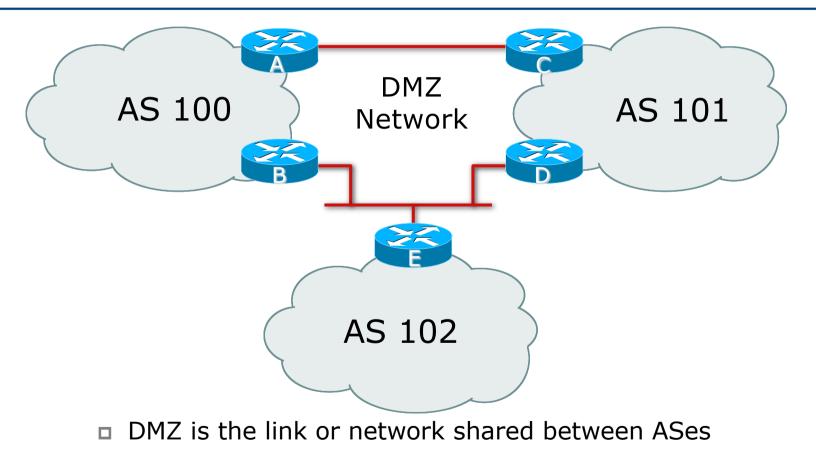
Dot notation is optional (and NOT recommended):

set routing-options autonomous-system asdot-notation 2.4

BGP Basics



Demarcation Zone (DMZ)



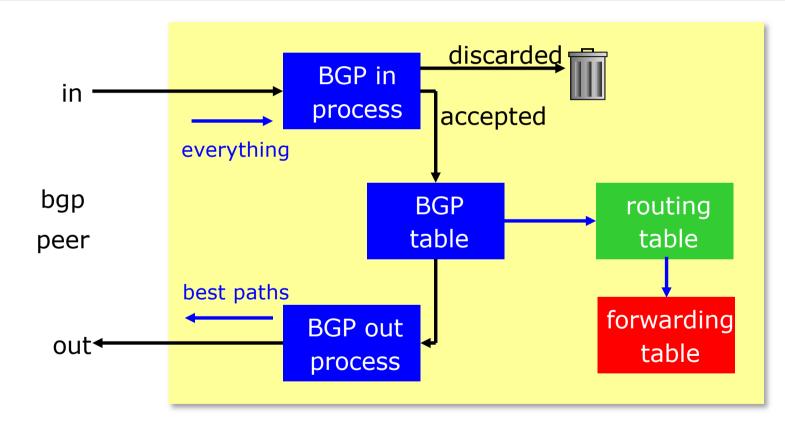
BGP General Operation

- Learns multiple paths via internal and external BGP speakers
- Picks the best path and installs it in the routing table (RIB)
- Best path is sent to external BGP neighbours
- Policies are applied by influencing the best path selection

Constructing the Forwarding Table

- BGP "in" process
 - Receives path information from peers
 - Results of BGP path selection placed in the BGP table
 - "best path" flagged
- BGP "out" process
 - Announces "best path" information to peers
- Best path stored in Routing Table (RIB) if:
 - Prefix and prefix length are unique (after best path selection) and
 - Lowest "protocol distance"
- Best paths in the RIB are installed in forwarding table (FIB)

Constructing the Forwarding Table



Supporting Multiple Protocols

RFC4760

- Defines Multi-protocol Extensions for BGP4
- Enables BGP to carry routing information of protocols other than IPv4
 - e.g. MPLS, IPv6, Multicast etc
- Exchange of multiprotocol NLRI must be negotiated at session startup
- □ RFC2545
 - Use of BGP Multiprotocol Extensions for IPv6 Inter-Domain Routing
 - Address family for IPv6

Supporting Multiple Protocols

- Independent operation
 - One RIB per protocol
 - IPv6 routes in BGP's IPv6 RIB
 - IPv4 routes in BGP's IPv4 RIB
 - Each protocol can have its own policies

NEXTHOP

The IP address of the next router must belong to the same address family as that of the local router

Supporting Multiple Protocols

- Cisco IOS assumes that all BGP neighbours will exchange IPv4 unicast prefixes
 - Most other implementations do not
 - We need to remove this assumption in Cisco IOS

```
router bgp 100
no bgp default ipv4-unicast
```

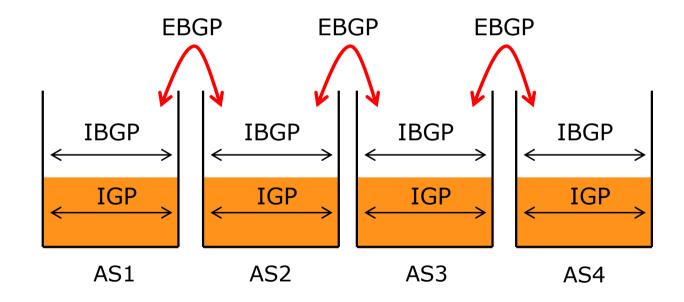
- For operational simplicity, the desire is for:
 - IPv4 neighbours to exchange IPv4 unicast prefixes
 - IPv6 neighbours to exchange IPv6 unicast prefixes
- Failure to do this results in:
 - IPv6 neighbours appearing to be set up to exchange IPv4 unicast prefixes
 - Cluttered configuration
 - Confusing troubleshooting and diagnosis

EBGP & IBGP

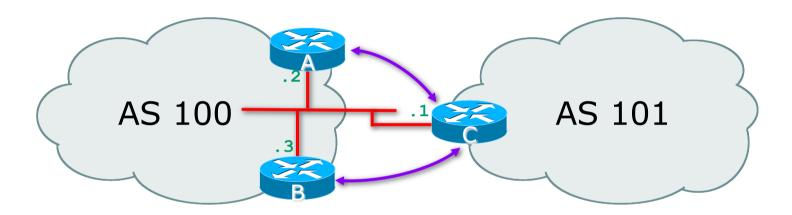
- BGP is used
 - Internally (IBGP)
 - Externally (EBGP)
- □ IBGP used to carry
 - Some/all Internet prefixes across ISP backbone
 - ISP's customer prefixes
- EBGP used to
 - Exchange prefixes with other ASes
 - Implement routing policy

BGP/IGP model used in ISP networks

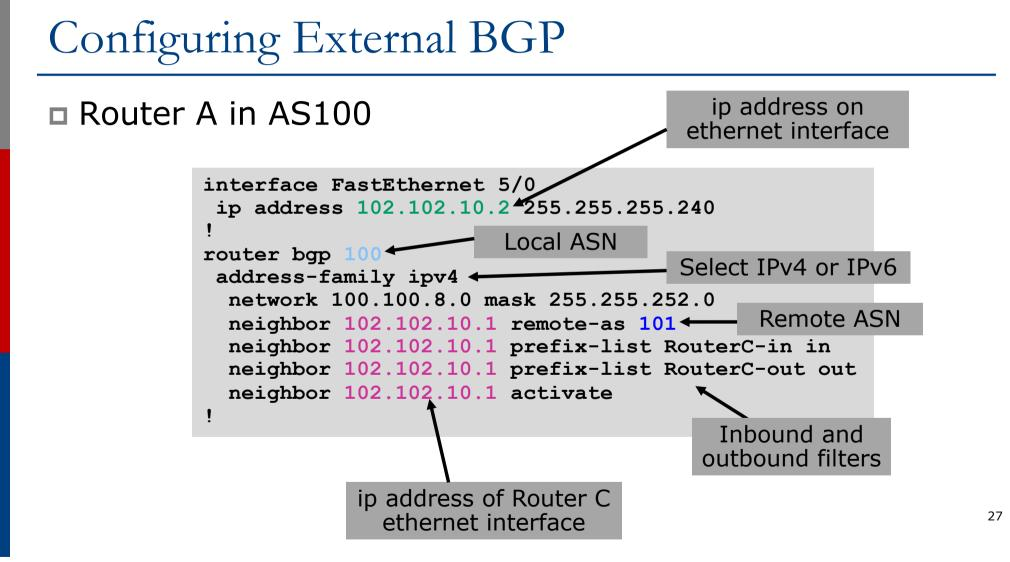
Model representation

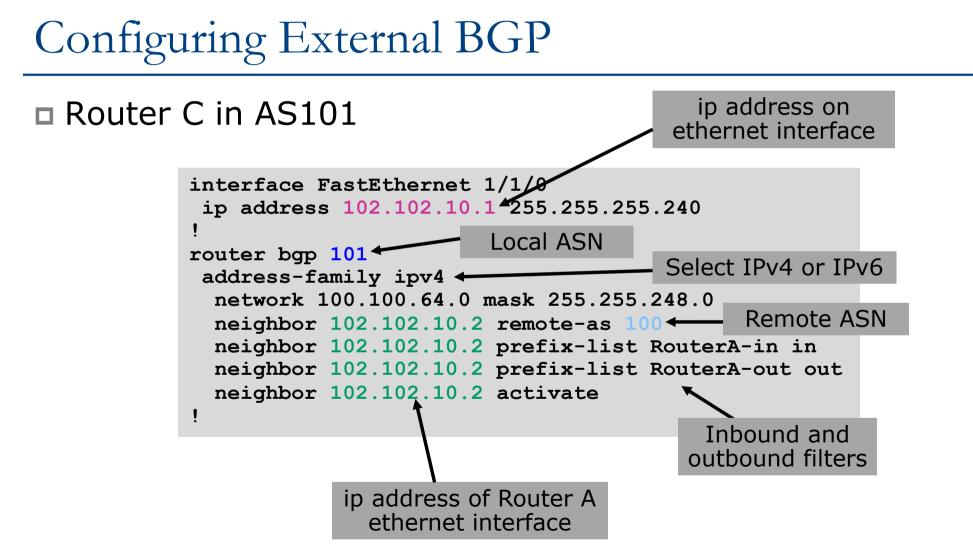


External BGP Peering (EBGP)



- Between BGP speakers in different AS
- Should be directly connected
- Never run an IGP between EBGP peers

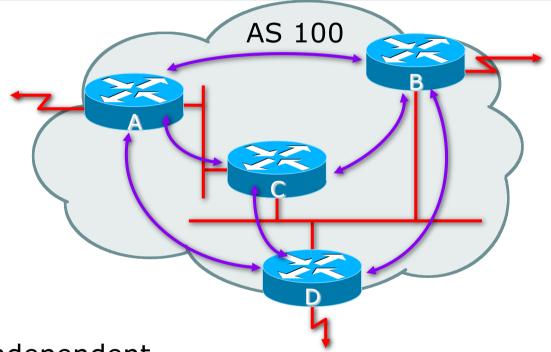




Internal BGP (IBGP)

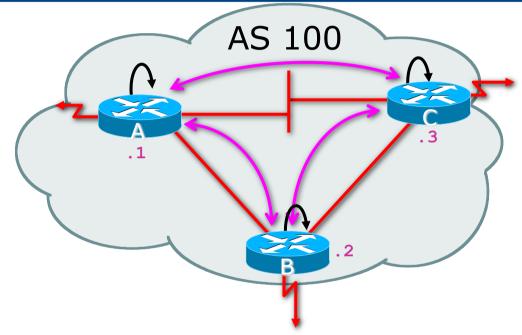
- BGP peer within the same AS
- Not required to be directly connected
 - IGP takes care of inter-BGP speaker connectivity
- IBGP speakers must be fully meshed:
 - They originate connected networks
 - They pass on prefixes learned from outside the AS
 - They do not pass on prefixes learned from other IBGP speakers

Internal BGP Peering (IBGP)



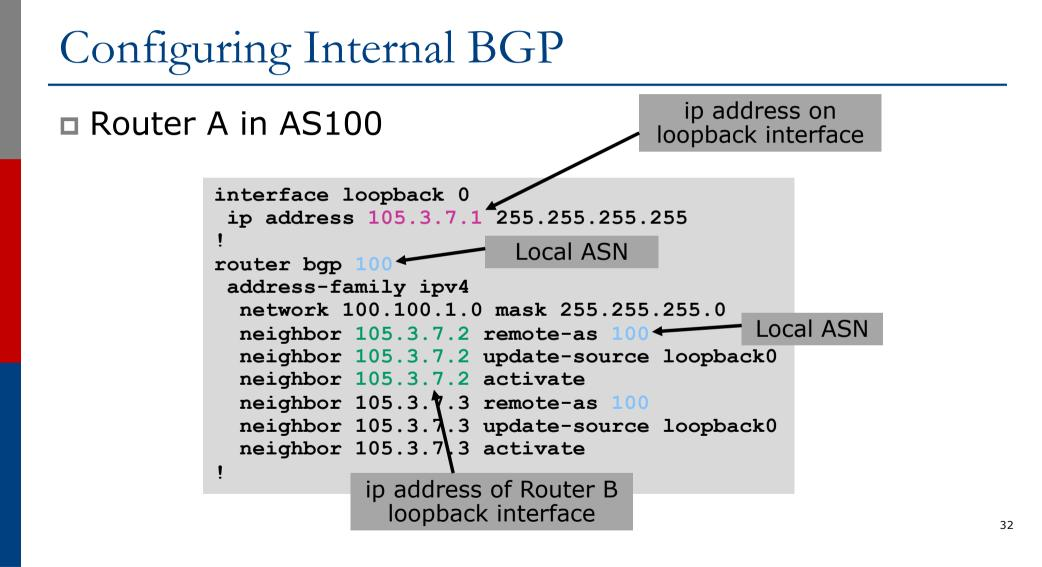
- Topology independent
- Each IBGP speaker must peer with every other IBGP speaker in the AS as per 30

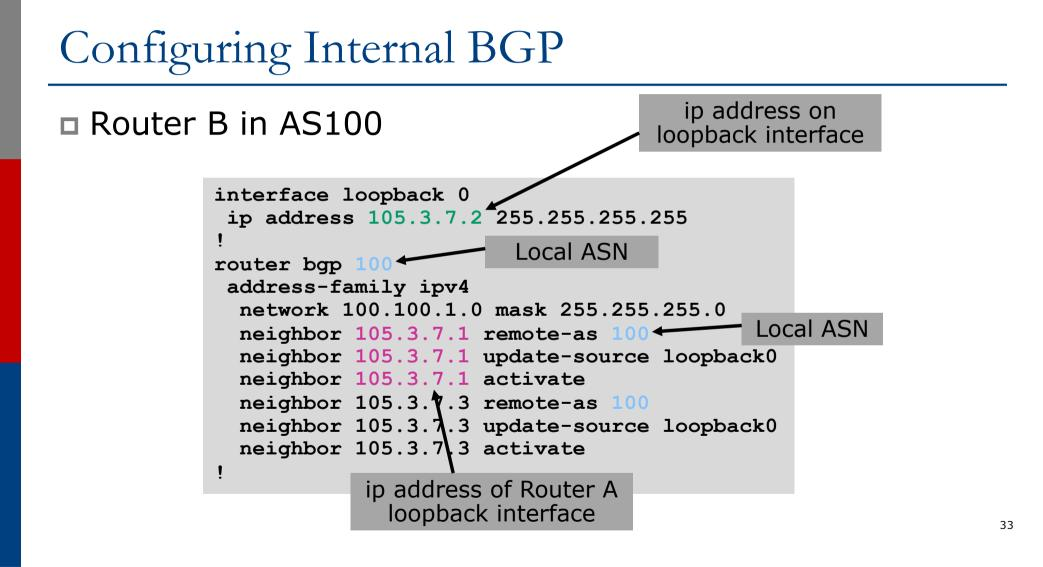
Peering between Loopback Interfaces



Peer with loop-back interface

- Loop-back interface does not go down ever!
- Do not want IBGP session to depend on state of a single interface or the physical topology





Inserting prefixes into BGP

- Two ways to insert prefixes into BGP
 - redistribute static
 - network command

Inserting prefixes into BGP – redistribute static

Configuration Example:

```
router bgp 100
address-family ipv4
redistribute static
ip route 102.10.32.0 255.255.254.0 serial0
```

- Static route must exist before redistribute command will work
- Forces origin to be "incomplete"
- □ Care required!

Inserting prefixes into BGP – redistribute static

Care required with redistribute!

- redistribute routing-protocol means everything in the named routing-protocol will be transferred into the current routing protocol
- Will not scale if uncontrolled
- Best avoided if at all possible
- redistribute normally used with route-maps and under tight administrative control

Inserting prefixes into BGP – network command

Configuration Example

```
router bgp 100
address-family ipv4
network 102.10.32.0 mask 255.255.254.0
ip route 102.10.32.0 255.255.254.0 serial0
```

 A matching route must exist in the routing table before the network is announced
 Forces origin to be "IGP"

Configuring Aggregation

- □ Three ways to configure route aggregation
 - redistribute static
 - aggregate-address
 - network command

Configuring Aggregation – Redistributing Static

Configuration Example:

```
router bgp 100
address-family ipv4
redistribute static
ip route 102.10.0.0 255.255.0.0 null0
```

■ Static route to "null0" is called a pull up route

- Packets only sent here if there is no more specific match in the routing table
- Care required see previously!

Configuring Aggregation – Network Command

Configuration Example

```
router bgp 100
address-family ipv4
network 102.10.0.0 mask 255.255.0.0
ip route 102.10.0.0 255.255.0.0 null0
```

A matching route must exist in the routing table before the network is announced

Easiest and best way of generating an aggregate

Configuring Aggregation – aggregate-address command

Configuration Example:

```
router bgp 100
address-family ipv4
network 102.10.32.0 mask 255.255.252.0
aggregate-address 102.10.0.0 255.255.0.0 [summary-only]
!
ip route 102.10.32.0 255.255.252.0 null 0
```

Requires more specific prefix in BGP table before aggregate is announced

summary-only keyword

 Optional keyword which ensures that only the summary is announced (the more specific routes are suppressed)

Summary BGP neighbour status (Cisco IOS IPv4)

Router6>show ip bgp summary BGP router identifier 10.0.15.246, local AS number 10 BGP table version is 16, main routing table version 16 7 network entries using 819 bytes of memory 14 path entries using 728 bytes of memory 2/1 BGP path/bestpath attribute entries using 248 bytes of memory 0 BGP route-map cache entries using 0 bytes of memory 0 BGP filter-list cache entries using 0 bytes of memory BGP using 1795 total bytes of memory BGP activity 7/0 prefixes, 14/0 paths, scan interval 60 secs

Neighbor	v	AS M	lsgRcvd	MsgSent '	TblVer	InQ (DutQ	Up/Down	State/PfxRcd
10.0.15.241	4	10	9	8	16	0	0	00:04:47	2
10.0.15.242	4	10	6	5	16	0	0	00:01:43	2
10.0.15.243	4	10	9	8	16	0	0	00:04:49	2
•••	►		×	1		1	1		
	\backslash	\	\setminus	、 /		1	/		
	BGP V	ersion	•	lates sent received	Update	es wai	iting		

Summary BGP neighbour status (Cisco IOS IPv6)

Routerl>sh bgp ipv6 unicast summary BGP router identifier 10.10.15.224, local AS number 10 BGP table version is 28, main routing table version 28 18 network entries using 2880 bytes of memory 38 path entries using 3040 bytes of memory 9/6 BGP path/bestpath attribute entries using 1152 bytes of memory 4 BGP AS-PATH entries using 96 bytes of memory 0 BGP route-map cache entries using 0 bytes of memory 0 BGP filter-list cache entries using 0 bytes of memory BGP using 7168 total bytes of memory BGP activity 37/1 prefixes, 95/19 paths, scan interval 60 secs

Neighbor	v	AS	MsgRcvd	MsgSent	TblVer	InQ	OutQ	Up/Down	State/PfxRcd
2001:DB8::2	4	10	185	182	28	0	0	02:36:11	16
2001:DB8::3	4	10	180	181	28	0	0	02:36:08	11
2001:DB8:0:4::1	4	40	153	152	28	0	0	02:05:39	9

Neighbour Information BGP Messages Activity

Summary BGP neighbour status (JunOS)

_							
	· —	_					
	-						
Tot	Paths Act	Paths Supp	ressed	History Damp	State	Pending	
	20	20	0	0	0	0	
	20	20	0	0	0	0	
AS	InPkt	OutPkt	OutQ	Flaps Last Up	Dwn Sta	te #Active/Received/Accepted/Dam	ped
10	1067980	202487	0	0 9w1d 4:	:32:05 Est	abl inet.0: 10/10/10/0	
10	204577	1001705	0	0 9w1d 4:	:32:09 Est	abl inet.0: 3/3/3/0	
10	277630	1886656	0	0 9w1d 4:	:32:06 Est	abl inet.0: 4/4/4/0	
10	416832	202568	0	0 9w1d 4:	:30:46 Est	abl inet6.0: 10/10/10/0	
10	204605	411166	0	0 9w1d 4:	:34:47 Est	abl inet6.0: 3/3/3/0	
10	277568	729073	0	0 9w1d 1:	:03:31 Est	abl inet6.0: 2/2/2/0	
1	▶	1		▶		×	
/	\backslash	/		\backslash		\backslash	
mber	•		U	pdates waitii	ng	Address Family	
	AS 10 10 10 10 10	Tot Paths Act 20 20 AS InPkt 10 1067980 10 204577 10 277630 10 416832 10 204605 10 277568	ers: 14 Down peers: 0 Tot Paths Act Paths Supp 20 20 20 20 AS InPkt OutPkt 10 1067980 202487 10 204577 1001705 10 277630 1886656 10 416832 202568 10 204605 411166 10 277568 729073	Pars: 14 Down peers: 0 Tot Paths Act Paths Suppressed 20 20 0 20 20 0 AS InPkt OutPkt OutQ 10 1067980 202487 0 10 204577 1001705 0 10 277630 1886656 0 10 416832 202568 0 10 204605 411166 0 10 277568 729073 0	ers: 14 Down peers: 0 Tot Paths Act Paths Suppressed History Damy 20 20 0 0 20 20 0 0 20 20 0 0 20 20 0 0 20 20 0 0 20 20 0 0 AS InPkt OutPkt OutQ 10 1067980 202487 0 0 9w1d 43 10 204577 1001705 0 9w1d 43 10 277630 1886656 0 0 9w1d 43 10 204605 411166 0 9w1d 43 10 277568 729073 0 0 9w1d 13	ars: 14 Down peers: 0 Tot Paths Act Paths Suppressed History Damp State 20 20 0 0 0 20 20 0 0 0 0 AS InPkt OutPkt OutQ Flaps Last Up/Dwn State 10 1067980 202487 0 0 9w1d 4:32:05 Est 10 204577 1001705 0 9w1d 4:32:09 Est 10 277630 1886656 0 9w1d 4:32:06 Est 10 416832 202568 0 9w1d 4:30:46 Est 10 204605 411166 0 9w1d 4:33:1 Est Updates sent Updates sent Updates waiting	ars: 14 Down peers: 0 Tot Paths Act Paths Suppressed History Damp State Pending 20 20 0 0 0 20 20 0 0 0 0 AS InPkt OutPkt OutQ Flaps Last Up/Dwn State #Active/Received/Accepted/Dam 10 1067980 202487 0 9wld 4:32:05 Establ inet.0: 10/10/10/0 10 204577 1001705 0 9wld 4:32:09 Establ inet.0: 3/3/3/0 10 277630 1886656 0 9wld 4:30:46 Establ inet6.0: 10/10/10/0 10 416832 202568 0 9wld 4:30:46 Establ inet6.0: 3/3/3/0 10 204605 411166 0 9wld 4:33:147 Establ inet6.0: 2/2/2/0 Mber Updates sent Updates sent Updates waiting Address Family

Summary BGP Table (Cisco IOS IPv4)

Next Hop	Metric	LocPrf	Weight	Path
10.0.15.241	0	100	0	i
10.0.15.242	0	100	0	i
10.0.15.243	0	100	0	i
10.0.15.244	0	100	0	i
10.0.15.245	0	100	0	i
0.0.0.0	0		32768	i
10.0.15.247	0	100	0	i
10.0.15.248	0	100	0	i
10.0.15.249	0	100	0	i
10.0.15.250	0	100	0	i
10.0.15.251	0	100	0	i
10.0.15.252	0	100	0	i
10.0.15.253	0	100	0	i
10.0.15.254	0	100	0	i
	10.0.15.241 10.0.15.242 10.0.15.243 10.0.15.244 10.0.15.244 10.0.15.245 0.0.0.0 10.0.15.247 10.0.15.247 10.0.15.249 10.0.15.250 10.0.15.251 10.0.15.253	10.0.15.241010.0.15.242010.0.15.243010.0.15.244010.0.15.24500.0.0.0010.0.15.247010.0.15.248010.0.15.249010.0.15.250010.0.15.251010.0.15.252010.0.15.2530	$\begin{array}{cccccccccccccccccccccccccccccccccccc$	$\begin{array}{cccccccccccccccccccccccccccccccccccc$

Summary BGP Table (Cisco IOS IPv6)

Network	Next Hop	Metric	LocPrf	Weight	Path
*>i 2001:DB8:1::/48	2001:DB8::1	0	100	0	i
*>i 2001:DB8:2::/48	2001:DB8::2	0	100	0	i
*>i 2001:DB8:3::/48	2001:DB8::3	0	100	0	i
*>i 2001:DB8:4::/48	2001:DB8::4	0	100	0	i
*>i 2001:DB8:5::/48	2001:DB8::5	0	100	0	i
*> 2001:DB8:6::/48	::	0		32768	i
*>i 2001:DB8:7::/48	2001:DB8::7	0	100	0	i
*>i 2001:DB8:8::/48	2001:DB8::8	0	100	0	i
*>i 2001:DB8:9::/48	2001:DB8::9	0	100	0	i
*>i 2001:DB8:A::/48	2001:DB8::A	0	100	0	i
*>i 2001:DB8:B::/48	2001:DB8::B	0	100	0	i
*>i 2001:DB8:C::/48	2001:DB8::C	0	100	0	i
*>i 2001:DB8:D::/48	2001:DB8::D	0	100	0	i
*>i 2001:DB8:E::/48	2001:DB8::E	0	100	0	i

46

Summary BGP Table (JunOS)

philip@R6> show route protocol bgp terse

inet.0: 14 destinations, 14 routes (14 active, 0 holddown, 0 hidden)
+ = Active Route, - = Last Active, * = Both

A V Destination ? 10.0.0.0/26	P Prf B 100	Metric 1	Metric 2 Next hop	AS path I
unverified ? 10.0.0.64/26	в 100		>10.0.15.241	т
unverified	B 100		>10.0.15.241	1
? 10.1.0.0/24	в 100			20 I
unverified ? 10.4.0.0/24	в 100		>10.0.15.242	20 I
unverified	2 100		>10.0.15.241	

.

inet6.0: 14 destinations, 14 routes (14 active, 0 holddown, 0 hidden)
+ = Active Route, - = Last Active, * = Both

A V Destination P Prf Metric 1 Metric 2 Next hop AS path ? 2001:DB8:1::/48 в 100 Τ unverified >fe80::82ac:acff:fed2:ea88 ? 2001:DB8:2::/48 в 100 unverified >fe80::82ac:acff:fed2:ea88 . . . ? 2001:DB9::/32 20 I в 100 unverified >fe80::224e:71ff:fe90:2500 ? 2001:DB9::/32 20 I в 100 >fe80::82ac:acff:fed2:ea88 unverified

• • •

47

Summary

- BGP path vector protocol
- Multi-protocol (IPv4 & IPv6)
- IBGP versus EBGP
- Stable IBGP peer with loopbacks
- Announcing prefixes & aggregates

Introduction to BGP

ISP Workshops